



The openEHR Technical Change Management Plan

Editor:{T Beale}¹

Revision: 0.8

Pages: 37

1. Ocean Informatics Australia

© 2003-2005 The openEHR Foundation

The openEHR foundation

is an independent, non-profit community, facilitating the creation and sharing of health records by consumers and clinicians via open-source, standards-based implementations.

Founding David Ingram, Professor of Health Informatics, CHIME, University

Chairman College London

Founding Mem- Dr P Schloeffel, Dr S Heard, Dr D Kalra, D Lloyd, T Beale

bers

email: info@openEHR.org web: www.openEHR.org

Copyright Notice

© Copyright openEHR Foundation 2001 - 2005

All Rights Reserved

- 1. This document is protected by copyright and/or database right throughout the world and is owned by the *open*EHR Foundation.
- 2. You may read and print the document for private, non-commercial use.
- 3. You may use this document (in whole or in part) for the purposes of making presentations and education, so long as such purposes are non-commercial and are designed to comment on, further the goals of, or inform third parties about, *openEHR*.
- 4. You must not alter, modify, add to or delete anything from the document you use (except as is permitted in paragraphs 2 and 3 above).
- 5. You shall, in any use of this document, include an acknowledgement in the form:

"© Copyright *open*EHR Foundation 2001-2005. All rights reserved. www.openEHR.org"

- 6. This document is being provided as a service to the academic community and on a non-commercial basis. Accordingly, to the fullest extent permitted under applicable law, the *open*EHR Foundation accepts no liability and offers no warranties in relation to the materials and documentation and their content.
- 7. If you wish to commercialise, license, sell, distribute, use or otherwise copy the materials and documents on this site other than as provided for in paragraphs 1 to 6 above, you must comply with the terms and conditions of the *open*EHR Free Commercial Use Licence, or enter into a separate written agreement with *open*EHR Foundation covering such activities. The terms and conditions of the *open*EHR Free Commercial Use Licence can be found at http://www.openehr.org/free_commercial_use.htm

Amendment Record

Issue	Details	Who	Completed
0.8	Split off openEHR Overview document.	T Beale	04 Feb 2005
0.7	Addition of sections on governance, IP and project overview.	T Beale M Darlison	10 Jan 2005
0.6	Review by UCL team	D Kalra, T Austin, N Lea, D Lloyd T Beale	10 Dec 2004
0.5.2	Review by prof. David Ingram (UCL).	D Ingram	20 Feb 2004
0.5.1	Further review by Tim Cook <tim@openparadigms.com>.</tim@openparadigms.com>	T Beale	10 Dec 2003
0.5	Further development of ARB process.	T Beale	06 Dec 2003
0.4	Review by Tim Cook <tim@openparadigms.com>; further development.</tim@openparadigms.com>	T Cook, T Beale	22 Nov 2003
0.3	Updated in preparation for public <i>open</i> EHR CM site launch.	T Beale	15 Nov 2003
0.2	Updated May visit UCL	T Beale	13 May 2003
0.1	Initial Writing	T Beale	20 Jan 2003

Acknowledgements

This paper has been funded by The University College, London and Ocean Informatics, Australia.

Table of Contents

1	Introduction	7
1.1	Purpose	7
1.2	Audience	7
1.3	Status	7
1.4	Terms and Acronyms	7
2	Overview	8
2.1	Activities	
2.2	Management	
3	openEHR Technical Projects	12
3.1	The Specification project	
3.2	Reference Implementation Projects	
3.3	Ad hoc Implementation Projects	
4	Repository Organisation	16
4.1	Repository Naming	
4.2	Directory Structure	
5	Release Management	19
5.1	Overview	
5.2	Release Structure and Branching	
5.3	Interior Versions	
5.4	Tag Names	
6	Change Management	
6.1	Overview	
6.2	The Change Process	
6.2.1	Overview	
6.2.2	Problem Reporting	
6.2.3	Change Request Process for openEHR Reference Projects	
6.2.3.1	Workflow	
6.2.3.2	CR Lifecycle	
6.2.3.3	Project Group-managed CRs	
6.2.3.4	Review Board-managed CRs	
6.2.4	Change Request Process for ad hoc Projects	
6.2.4.1 6.2.4.2	Workflow	
6.2.4.3	CR Management	
7	Tools	30
7.1	Overview	
7.2	Configuration Management System	
7.3	PR / CR Database	
7.4	Publishing/Distribution	
8	CI Identification	
Арр е А.1	endix AForms	
A.1 A.2	Problem Report FormPR Form Fields	
A.2 A.3	Change Request Form	
A.3	Change Request Polifi	34

1 Introduction

1.1 Purpose

The purpose of this document is to describe the management of *open*EHR technical projects, i.e. projects in the *open*EHR technical space (as described in the "Guide to *open*EHR") and carried out within the *open*EHR development environment. These projects have "controlled" deliverables, and a clear problem reporting and change request strategy, defined by this document. Two change management strategies are described: one with a "review board" for *reference* projects, and one without, for *ad hoc* projects.

1.2 Audience

The primary audience for this document is developers of specifications and software for the *open*EHR Foundation.

1.3 Status

The latest version of this document can be found in PDF and HTML formats at http://www.openEHR.org/repository/spec-dev/latest/publish-ing/CM/CM_plan/REV_HIST.html. New versions are announced on openehr-announce@openehr.org.

1.4 Terms and Acronyms

- **ARB** Architectural Review Board
- **CI** Configuration Item any controlled artifact, such as a document, source file, test case etc.
- **CM** Configuration management
- **IP** Intellectual property
- **PG** Project Group

2 Overview

2.1 Activities

The figure below illustrates the technical activity areas of *open*EHR, including specification and implementation projects, and delivery/deployment activities.

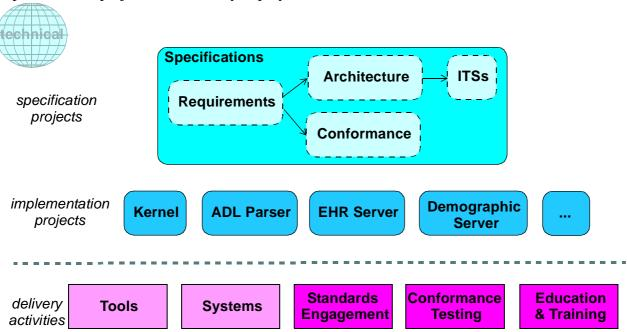


FIGURE 1 openEHR Technical Activities

Each solid-line bubble on the left part of the diagram is a *project* in *open*EHR. As shown, there are four major areas of activity: specification, implementation, knowledge, and delivery. The first two correspond to what most people would think of as software development; their change management is the subject of this document. The projects in these two groups are described in more detail in section 3 on page 12.

2.2 Management

In the technical space of *open*EHR, work is performed by project groups (PGs), which are in some cases overseen by the Architectural Review Board (ARB). The ARB consists of a eight or more international members of *open*EHR, all with long-term experience in an area of health informatics. The current makeup of the ARB may be found on the *open*EHR website ARB page. The ARB's function is to review and make decisions on requests for change that either have significant impact on a project, or that cannot be resolved by the project development group on its own. It operates using simple majority voting.

Project types

Project groups are groups of developers responsible for the work done on a project. There are two kinds of *open*EHR technical project - *reference* projects, and *ad hoc* projects. Reference projects develop *reference deliverables*, which constitute the "official" basis for the community to develop and test the conformance of products. All reference projects are change managed by their project group and the ARB.

Ad hoc openEHR projects on the other hand do not generate reference specifications or implementations, and can be change-managed without recourse to the ARB. Ad hoc project groups will most likely be self-selecting. Anyone can become a member of a project by making themselves known to the existing group, and being given modification rights on the relevant repository. A management view of openEHR's technical space is illustrated in FIGURE 2 below. In this figure, reference project groups are shown connected to a board of review, while ad hoc projects are not.

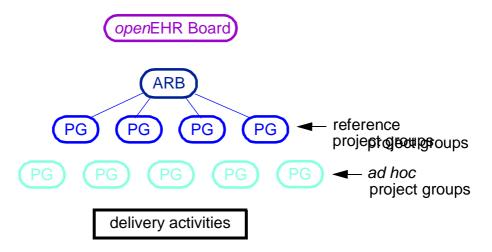


FIGURE 2 Management View of the openEHR Technical Space

openEHR Reference Deliverables

Some deliverables created in the *open*EHR technical space are "reference deliverables". These artifacts are the definitive instance in their category: the *open*EHR information and service model specifications, the implementation technology specifications (ITSs) such as XML-schemas, programming language interfaces, *open*EHR terminology, conformance test cases and *open*EHR reference implementations (e.g. parsers). Reference implementations are created either for the purposes of conformance testing, or in cases where absolutely dependable, re-usable, standard components are required. All *open*EHR reference deliverables are created by *open*EHR reference projects.

The relationship among various kinds of projects and *openEHR*/non-*openEHR* products is shown in FIGURE 3 below.

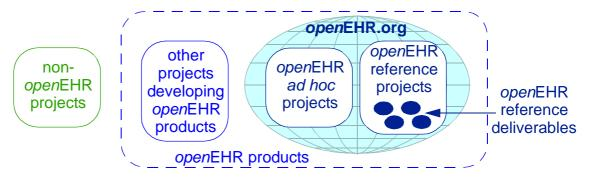


FIGURE 3 Relationship between Projects and Products

Definition of an openEHR Technical Project

For the purposes of managing work done under the *open*EHR banner, the notion of an "*open*EHR technical project" is explicitly defined as any project that follows this change management plan.

is a) based on *open*EHR in some formal way (typically aims to build something that satisfies *open*EHR conformance criteria) and b) that agrees to do its work within the development framework offered at *open*EHR.org, defined below. All projects that develop reference deliverables are *open*EHR projects. The *open*EHR project development environment is defined by the following.

Change Management

- A standard version and change management toolset/environment. *open*EHR currently uses BitKeeper in "open logging" mode for this purpose.
- A basic change management rule only a member of a project team can a) create a change request, and b) make any change to the project repository. This simply means that the team always knows who is in it, and has agreed among themselves that they can make modifications. Non-team members proposing sensible modifications are likely to be asked to join the team.
- A standard Problem Report (PR) lifecycle.
- A standard Change Request (CR) lifecycle.
- A standard online tool/environment for creating and accessing CRs and PRs. CRs need to be able to be created and viewed in a standard way by developers, whilst PRs need to be created and viewed in a known place and in a sensible way by users. PRs are the public problem-logging and reporting interface for users.
- For reference projects, development is overseen by the ARB, according to the change management process described in Change Request Process for openEHR Reference Projects on page 24. For *ad hoc* projects, development may adopt the simpler non-ARB process described in Change Request Process for ad hoc Projects on page 27.

Build and Release

- The top level directory structure of implementation projects is fairly similar if not the same.
- An approach to build management that is as far as possible homogeneous across projects (facilitates developers working on more than one project). This does not necessarily have to be a single tool, but if e.g. ant and make are used, they should be used in the same way across projects.
- A standard way of distributing the software to users, particularly binaries (i.e. make it easy for non-IT users).

```
To Be Determined: MD: what about a line on bundling etc (cf Protege...)
```

Intellectual Property Rights

- Copyright may optionally be transferred to the *open*EHR Foundation, converted to joint copyright with the *open*EHR Foundation, or may remain with the originating organisation or author.
- Documents (e.g. manuals) use the standard *open*EHR document licence.
- Source code uses the standard *open*EHR open source licence. This is currently the Mozilla tri-license, which is really just a meta-license allowing the user to nominate GPL, LGPL, or MPL as the licence they use the software under.
- Respect the structure of the org.openehr namespace by the ARB, for source code, schemas, terminologies and any other reference deliverable. Non-reference projects may not use the org.openehr namespace.

Irrevocability: organisations cannot retrospectively revoke the right of the *open*EHR Foundation and community to continue to use software or other artifacts which they have developed within the *open*EHR environment (since this would contravene the terms of the license). They may of course use any such developed works as a basis for other developments. This condition ensures that neither the community (which may have come to rely on a component) nor the original developing organisation (which may have spent significant time and money on the development) lose access to the work; if the interests cease to coincide, the development is simply "forked", and only one line remains with *open*EHR.

Projects that agree to these items will be able to take advantage of the facilities provided by the *open*EHR Foundation, including version management, build servers and a distribution server. It particularly enables smaller projects to proceed where otherwise they might not have sufficient technical resources.

This approach to development is offered as a service by *open*EHR, and of course is not a requirement of developing *open*EHR-compliant products. Development organisations are encouraged to develop *open*EHR-based products in any way they see fit. Many projects will be done by companies, universities and so on, according to their own processes, including completely commercial closed source projects.

3 openEHR Technical Projects

3.1 The Specification project

The *open*EHR specification project includes deliverables that are considered technical specifications - i.e. that can be used either to develop further specifications, or to build systems, test plans, or other usable artifacts. The specification project includes requirements, abstract architecture, ITSs and conformance specifications as shown in the following table.

Deliverable	Component	Description
Requirements	Requirements Base	The Requirements Base is a repository of requirements underpinning the EHR and related functionality in the health information environment. This repository is the definitive requirements basis of <i>open</i> EHR, and will continue to evolve in time. It consists of both functional requirements and use cases.
	Conformance Statement	Conformance statement of <i>open</i> EHR with respect to existing/emerging standards, e.g. ISO TS 18308.
Architecture	Design Principles	Design principles of health information systems and in particular the EHR
	Reference Model (RM)	The primary set of abstract, formal specifications of openEHR models in the information viewpoint. These abstract expressions are independent of implementation technologies. Includes abstract Information Models for: EHR_extract Common Data Structures Data Types Support (low level primitives)
	Service Model (SM)	The primary set of abstract, formal specifications of openEHR models in the computational viewpoint. These abstract expressions are independent of implementation technologies. Includes abstract Service Models for: EHR Demographics Workflow Archetype repository
	Archetype Model (AM)	Various formal specifications defining the <i>open</i> EHR archetype semantics. Archetype Principles Archetype Definition Language (ADL) specification Template Definition Language (TDL) specification Archetype Query Language (AQL) specification Archetype Object Model (AOM)
	Archetype System	• The <i>open</i> EHR Archetype System

Deliverable	Component	Description
lum lam autatian	ITS-java	Java expression of architecture specifications
Implementation Technology	ITO-XIIII_SCIICIIIA	XML-schema expression of architecture specifications
Specifications	ITS-idl	OMG IDL expression of architecture specifications
(ITSs)	ITS-csharp	C# expression of architecture specifications
(22.2)	etc	• other languages,
Conformance	II.ANTARMANCA	Test cases and plans for testing of conformance of <i>open</i> EHR implementations against Requirements and ITSs.

Of the above, everything except the requirements and design principles are defined using rigorous, processible formalisms, and are maintained using tools, as shown in FIGURE 4. The tool chain is described in detail in the *openEHR* Modelling Guide.

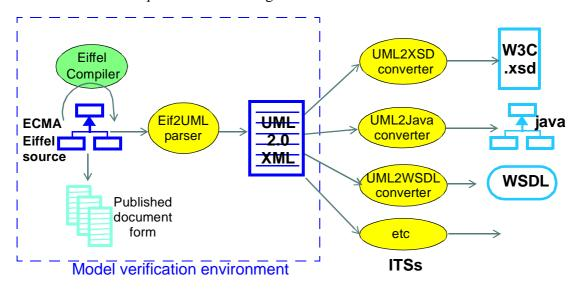


FIGURE 4 openEHR specification project reference deliverables

The primary models are used as the source for the published documentary form of the specifications, generally in Adobe PDF format. There is not considered to be any semantic difference between tool-based abstract model expressions and their documentary counterparts, i.e. there is no "mapping" or "conversion". The primary models are also losslessly translated to a UML-2.0 compliant XML instance form, from which all other views are generated.

Implementation Technology Specification (ITS) Components

ITSs are the concrete expressions of abstract specifications in specific implementation-oriented technologies, and are the artifacts used directly for building software and databases. They are generated via a *mapping* process, and *may have reduced semantic content*, e.g. they might not include certain abstract semantics such as functions, invariants. For example, the XML-schema ITS does not contain functions, since XML-schema is a data-oriented formalism, and does not have a way (or need) to express functions. Otherwise however, ITSs do include full coverage of all the relevant *openEHR* specifications. The two categories of ITS are as follows.

Interoperability specifications include any expression of an abstract specification in a concrete interoperability technology, including:

- IDL expressions, e.g. in OMG IDL syntax, DCE syntax Microsoft, WSDL, or other publicly available interface formalisms
- · XML schema or other XML-based formalism

Implementation specifications include any expression of an abstract specification in a concrete implementation technology, including:

- any programming language. Such expressions may be code interfaces, example working code, or other code guidelines.
- any database schema language. Such expressions may include full schemas for particular database products and generic schemas for a class of product.

Change Management

In the above table, the items in the "Component" column are the items against which problem reports (PRs) are made. In general, PRs will only be raised against executable components or computable components like XML-schemas.

The abstract architecture deliverable (second major row of table) is the main driver of major releases of the specification project. That is to say, if the abstract models change in any significant way, a new release is declared. The Architectural Review Board (ARB) decides on new releases.

Changes in the abstract architecture models will immediately cause changes in the ITSs, since these are the directly usable expression of the abstract architecture. However it might be some months before various implementation projects are changed to reflect specification changes.

3.2 Reference Implementation Projects

Reference implementation projects produce artifacts of which only one official version is needed. These are usually used as the basis for conformance testing, or in some cases, are core software components that must have guaranteed correctness and reliability. The following table shows a number of *open*EHR reference implementation projects.

Project	Component	Description
Tools	(various)	 This project develops various tools any converter that creates a derived artifact from an abstract one tools for validating specifications in the reference model tools for working with test data or test cases archetype and template validation tools
Kernel	Kernel in lang X	Open source implementation of the <i>open</i> EHR reference and archetype models, as an archetype- and template-enabled data processing component.
	Wrappers in other languages	Open source implementations of wrappers of the kernel for other development languages
	Eiffel ADL Parser	Original ADL reference parser implementing current version of the ADL specification.
ADL Parser	Java-wrapped ADL parser	Java wrapping for the parser, implemented using JNI
	dotNet ADL parser	Dotnet edition of the parser, for MS Windows.
etc		

3.3 Ad hoc Implementation Projects

The *ad hoc* implementation projects produce non-reference tools or systems based on any reference deliverable, whether directly from specifications, or on existing components. Over time, there may well be multiple projects each implementing the same category of deliverable, such as an archetype editor or EHR server; products developed in this way will usually perform the same general function, but may have significantly different performance characteristics, user interface design approaches, or differ in some other way relevant to end use. The following table shows a list of possible *openEHR* projects, and their components.

Project	Component	Description
Archetype Editor		Tool for creating and viewing archetypes.
EHR server		EHR repository providing versioned Contribution interface, with transaction management
Demographic server		Demographic data repository, providing versioned Contribution interface, with transaction management
etc		

4 Repository Organisation

4.1 Repository Naming

Each *open*EHR project is controlled in a separate versioned repository. Currently, the BitKeeper tool is used to manage repositories (see http://www.BitKeeper.com and the relevant openEHR website pages). Due to the way BitKeeper works, each major release of each project is a separate repository (explained in detail in next section). As a consequence, repository names include an indicator of the release. Main line development repositories have names like "xxx-dev", while specific releases have names like "xxx-0.9" or "xxx-jan2004". The general pattern is a string, containing no '-' (dash) characters, which is based on the project name (e.g. "spec"), followed by a dash, followed by another string that gives the release name (e.g. "0.9").

4.2 Directory Structure

FIGURE 5 below shows the general directory structure of *open*EHR projects, including a special "openEHR" project used to maintain deliverables that apply to the *open*EHR Foundation or community as a whole.

FIGURE 5 General Directory Structure of openEHR Repositories

In this figure, each block corresponds to a distinct repository. A "repository" is thus the technical unit of change management, meaning that it includes content that should be change managed together - i.e. when a change request is raised, it applies to all items in the repository.

The repositories currently defined include:

- **openehr**: globally applicable information, including legal, project management, general process, and so on;
- **spec-dev**: the main line of development of the specification project;
- adl_parser-dev: the main line of development of the ADL parser project;
- **kernel-dev**: the main line of development of the kernel implementation project;

In each repository, the directory structure is driven by the needs of the project spaces included in that repository. Each repository has a CM directory containing its CRs and PRs, and optionally a CM plan; if no CM plan is found, the CM plan (and process) from the spec-dev repository is assumed.

The following figure illustrates how the directory structure translates into a concrete directory structure for the spec-dev repository.

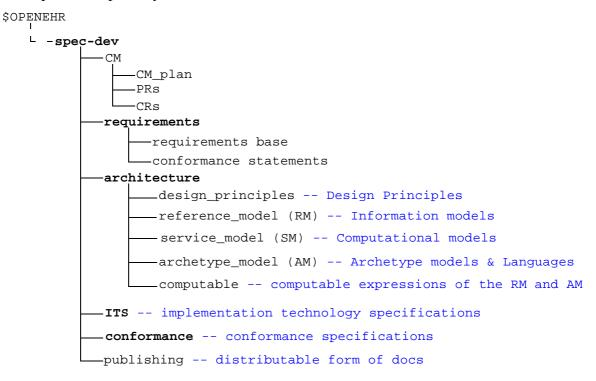


FIGURE 6 Structure of spec Repository

The following sections describe the structures of some of the major *openEHR* projects.

Reference Model

The directory structure of the RM component in the spec repository is illustrated in FIGURE 7.

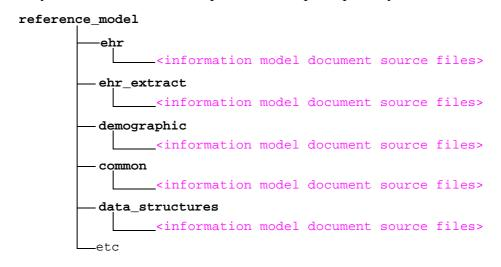


FIGURE 7 Specification Project - reference_model directory

Archetype Model

The directory structure of the Archetype Model component is illustrated in FIGURE 8.

```
archetype_model
           principles
                        -- Archetype Principles document
           system
                    -- Archetype System document
           language
                 ADT.
                     _specification -- documentary expressions of ADL
                     -computable -- computable expressions of ADL
                 TDL
                      -specification -- documentary expressions of TDL
                      -computable -- computable expressions of TDL
                      -specification -- documentary expressions of AQL
                     -computable -- computable expressions of AQL
                  -- Archetype Object Model document
           model
```

FIGURE 8 Specification Project - archetype_model directory

ITS Components

The directory structure of the ITS components of the spec-xxx repositories is shown in FIGURE 9.

```
ITS -- implem technology expressions of all abstract specs
       python
              ehr im.py
              demographic_im.py
               ...etc...
       java
              -ehr_im.java
              demographic_im.java
              ...etc...
       <other PL>
             ehr im.xx
              demographic im.xx
              ...etc...
       xml-schema
             -ehr_im.xsd
              ehr_am.xsd
             demographic_im.xsd
              ...etc...
       idl
             -ehr_sm.idl
             demographic_sm.idl
              ...etc...
       <other formalism>
```

FIGURE 9 ITS Directory Structure

5 Release Management

5.1 Overview

A named "release" is formally defined as a named list - known as a "baseline" - of the set of controlled items in a repository, and their individual version numbers at the point of time of the release. Releases correspond to the release of major additions in specification or functionality of the total product, and usually occur in coarse-grained time, e.g. every quarter, six months, or year. Every change request that is processed between releases is targetted to a particular release, usually the next one, but not necessarily - the CM system allows multiple future releases to be running at once.

How: Releases are created in BitKeeper repositories simply by using the "bk tag" command.

Each release proceeds through a number of phases. The rules about what kind of changes can be made to the repository during the phases vary, as shown in the following example:

```
phase = development any change
phase = test only changes to correct errors or bugs
phase = production only changes to correct bugs found in use
```

The actual phases used in *open*EHR repositories may vary with the repository. In fact, only the difference between "development" and "after development" phases are made by branching the repositories.

How: A branch is done by using the 'bk clone' command to create the repository representing the branch. Then 'bk level' should be used to set the level of the new repository to a level lower than the parent just cloned from.

All repositories representing main line development are named "xxx-dev", while any named release has a branch repository named e.g. "xxx-1.5", where "1.5" is the release identifier. Release identifiers can be any string.

5.2 Release Structure and Branching

The relationship between releases is worth explaining in some detail, since it is the basis of the workflow of any project. FIGURE 10 illustrates a typical workflow. Typical activities are as follows.

- Work starts on a development repository (xxx-dev), and continues for some time.
- At some point, it is decided that the state of work is stable enough to declare as a named release that could be used outside the development team. What happens at this point is that a logical "branch" is created, representing the named release, while the original xxx-dev repository continues to exist. With BitKeeper, branches are effected simply by cloning and renaming; a clone of spec-dev called spec-1.0 will achieve the desired effect.
- The repository corresponding to the logical branch is now considered to be limited to that release, i.e. it is considered to be in a testing phase. The only allowable changes to it are bug and documentation fixes.
- Meanwhile, general development continues on the xxx-dev repository. As time goes on, fixes will accumulate in the branch release repository, e.g. due to consistent testing and use. Usually these fixes will be needed on the mainline development as well; the way to obtain them is to create a "patch" containing changes since the beginning of the branch repository, and apply it to the xxx-dev repository (red dashed arrows right to left).
- This operation may be repeated, where each patch is generated from the change following the last change in the previous patch.

Eventually another release will be declared, and the whole operation will repeat, leading to (for example), xxx-dev, xxx-0.9 and xxx-1.0 repositories. As time goes on, users will start using the xxx-1.0 release, and xxx-0.9 will fall into disuse, and could ultimately be declared obsolete (no longer supported) and be archived.

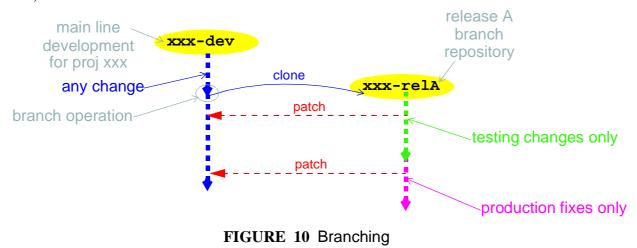


FIGURE 11 illustrates this release logic applied to the *open*EHR specification repository. The initial repository is spec-dev, i.e. the main line of development in which all kinds of changes are added. At some point it will be cloned into spec-0.9, a branch for the 0.9 release of the *open*EHR specifications. The only changes permitted to be done to the spec-0.9 repository are those that fix bugs or problems designated to be fixed in release 0.9. At a later point in time, a spec-1.0 repository is created.

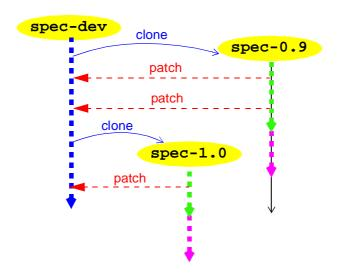


FIGURE 11 openEHR Release Structure for spec repository

The changes made to the spec-0.9 and spec-1.0 repositories may be transmitted one at a time back to spec-dev, by systematic patching, or cumulative patches may be made. Patches may also be made from spec-0.9 to spec-1.0.

How: The Bitkeeper tools facilitate controlled patching by defining a "level" number for each repository: a lower level repository cannot transmit ("push", in BitKeeper terminology) changes to a higher level repository.

Thus, the repositories spec-dev, spec-0.9 and spec-1.0 could be assigned levels 1, 5, and 9 respectively to get this effect (and to allow for possible interior releases not originally planned).

5.3 Interior Versions

Minor releases, i.e. named baselines, can be identified within a major release, as is often done with commercial products. For example, if there was a "jaguar" release of a product, minor releases might be "jaguar A", or "jaguar Q1 2005" and so on. In *openEHR*, such baselines are named by tagging the repository as it is at a point in time, with a name, usually based on the date, such as "july2003". However, the name could be anything that suits the development process and user community. Baselines are not declared as major releases but are otherwise the same, and are known points in the history of the deliverables with which developers always work.

5.4 Tag Names

The only differences between major and minor releases in BitKeeper repositories used by *openEHR* is the form of the tag names, and the fact that for major releases, a branch (clone) operation has been done to create separate repositories.

Major releases of the specification project are known by tags of the form:

- · release-0.9
- release-1.0
- · release-1.2
- · release-2.0

Interior versions are known by any other string not starting with "release", but tend to be of the form:

- · jan2004
- · jun2004

and so on.

Release names of BitKeeper implementation repositories should also follow the pattern "release-xxx", in order to facilitate automatic processing by scripts etc.

6 Change Management

6.1 Overview

The approach to change management described here has been developed from change management plans used in a number of industrial contexts. Useful published resources for interested readers include the IEEE standards for configuration management, change management and related issues. A good online resource explaining is at XXXX (software engineering home page, CM top page).

FIGURE 12 illustrates the overall *open*EHR change environment. For each project, a repository that is controlled by the configuration management (CM) system, and whose items (documents, source, etc) are created and modified by *project groups* (PGs). The entire *open*EHR community can access the repository for retrieval, or "copy-out". Those developers in identified project groups can perform modifications to the controlled items according to the process described below. All community members can raise Problem Reports, and those members in an *open*EHR team can raise Change Requests.

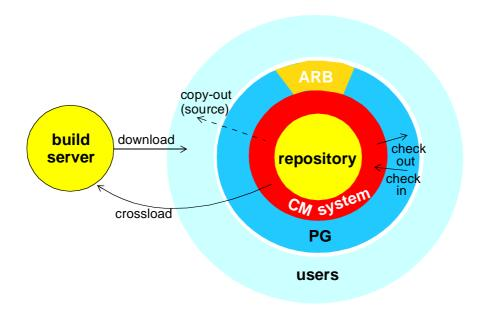


FIGURE 12 openEHR change model for reference projects

The key elements of this environment are as follows.

Repository

The repository of deliverables (centre). Includes all documents, software source, and related information needed to recreate a deliverable from scratch.

The Configuration Management (CM) system

The system controlling access to the repository, performs versioning of controlled items, release identification, and manages change requests. The CM system enables any previous version of the repository to be obtained. Implemented in *open*EHR using BitKeeper and various online change request and problem reporting tools.

Project Group (PG)

Formally constituted team that is responsible for the development of deliverables of the project. These teams can be considered "formal" developers in the sense that they are defined users in the CM system and can execute a change via a check-out / modify / validate / check-in sequence. The project

group can raise Problem Reports (PRs) and Change Requests (CRs) at any time and are also responsible for preliminary review of non-trivial PRs and CRs according to the change management process described below.

The User Community

The *open*EHR community at large, consisting of any user or interested person or organisation. Users in the community who are not in the informal or formal development pool, can copy-out all deliverables and can raise PRs. Users who are not otherwise developers or technically involved in any way typically only download binary software builds.

The Architectural Review Board (ARB)

The ARB is formally constituted of experts from diverse backgrounds, and operates according to the *open*EHR ARB Terms of Reference. Its main activity is the *review* of major CRs, according to the change management process described below. The ARB does not create PRs or CRs, and it does not review PRs, being concerned only with change. (Naturally there may be some members of the ARB who, in their role as a PG member may create PRs and CRs).

6.2 The Change Process

This section describes in detail the change process that applies to *open*EHR projects. However, readers do not need to know all the details to work on a project - the following processes and documentation are generally supported by online tools that ensure that the process is easy to participate in and follow.

6.2.1 Overview

Changes are made to a repository by members of the relevant project group. All changes have a Change Request (CR). A CR can only be raised by someone in the project group, and is the key document in the change process, being used to record all status and analysis information relating to the change from its opening to rejection or resolution. CRs are raised either to fix problems, or to perform enhancements to a component. A CR that is designed to fix a problem may refer to existing PRs (usually problems reported in released binaries by users), or the problem may simply be documented in the CR itself (typically the case when a developer finds a problem).

A PR is raised describing in detail a problem or deficiency in a component or product, as perceived by a user (including developers acting as testers). Such descriptions tend to be at a coarse granularity of component or functionality, and only about main releases. A PR can be created by anyone. A PR corresponds to a "black-box" view of the product or component - the raiser doesn't care how it is implemented, only that it is not working properly. Problem Reports have a simple lifecycle: they are raised, then either rejected or resolved. If not rejected, a PR is always resolved by one or more CRs. A CR may resolve one or more PRs. FIGURE 13 illustrates the relationship between PRs and CRs within the user and developer spaces respectively.

The scope of CR is always a whole repository (i.e. a whole project) even if it changes only a single file. In many cases, a CR causes changes in one project (e.g. the specification project) that will need to be taken into account in another repository (e.g. one of the implementation projects). It is up to the managers of each project to decide on an appropriate moment to incorporate the relevant changes in their repository.

6.2.2 Problem Reporting

New Problem Reports (PRs) are created by users. They are reviewed initially be the relevant project group, and are either rejected or cause the creation of one or more new CRs, or the modification of

Author: {T Beale} Page 23 of 37 Date of Issue:04 Feb 2005

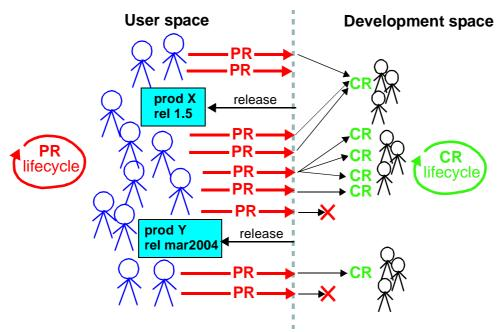


FIGURE 13 Relationship between PRs and CRs

existing CR(s). Any CR related to a PR in this way should include the PR id in its *problem_description*. The CR then enters the process described below. If the CR is implemented and solves the problem, any PR(s) referred to in its *problem_description* section are progressed to the *resolved* state. FIGURE 14 illustrates the PR lifecycle.

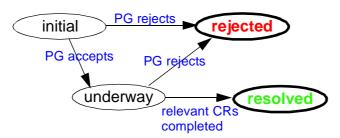


FIGURE 14 PR Lifecycle

6.2.3 Change Request Process for openEHR Reference Projects

This section describes a change process in which a board of review as well as the project group processes CRs. In *open*EHR, this process is applied to all reference projects, and any *ad hoc* projects requiring more disciplined change control.

6.2.3.1 Workflow

A new CR created by any project developer, and may be due the review of one or more PRs. The process of handling a CR in a project using a review board is illustrated by FIGURE 15. If a CR is not rejected at some point, it is eventually implemented, causing changes in the appropriate repository.

Assuming sufficient repository-wide quality controls are applied before a CR is closed (such as document review, guaranteeing that change source compiles, builds and runs, and so on), the repository is always guaranteed to move from one self-consistent state to another self-consistent state - there are no inconsistent states. This also means that every version of the repository is the product of some initial state plus the application of a known list of CRs. In this way, the quality of the repository is maintained.

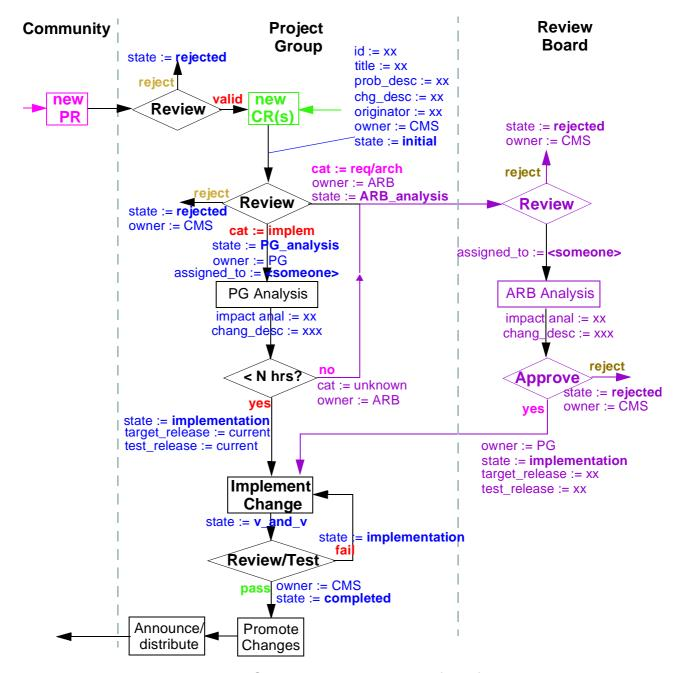


FIGURE 15 openEHR Change Request Process for reference project

6.2.3.2 CR Lifecycle

Each CR follows the lifecycle illustrated in FIGURE 16. The lifecycle is effectively the CR-centric view of what happens during the change process shown in FIGURE 15. Most CRs proceed through the states *initial*, *analysis*, *implementation*, v_and_v ("verification and validation") to *completed*. On the way, some may be *rejected*; others may require ARB analysis and approval before being allowed to proceed. Some CRs may be discovered to be unimplementable during implementation, which will lead to them being put back in the analysis state, from which they might be rejected. Occasionally a CR may be *superseded* by a more recent decision; this is reflected in the transitions leading to the superseded state. The V&V state is so named because it covers both the testing software and reviewing documents.

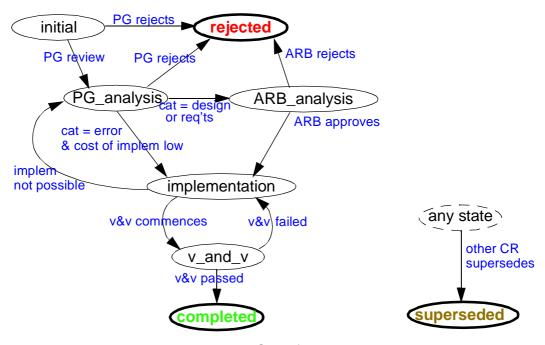


FIGURE 16 CR Lifecycle

When it is decided that a CR will be progressed, it also has to be decided which release the final changes are intended for, and in which release the changes will be made for testing. If the former is production release 1.5, the latter will be the corresponding development release, which must be in test-only mode.

6.2.3.3 Project Group-managed CRs

Many CRs are for trivial problems such as errors in documentation, incorrectly defined elements of specifications, or small software bugs. The CRs are managed by the relevant project group. The PG assigns the CR to someone (or someone self-nominates). All further changes to the CR are undertaken by the person to whom the CR is assigned to. The CR is analysed, and if the work to execute it is within the current resources of the PG, it can be carried out. If the work is greater, or it is realised that it is a more serious category of change, the CR is passed to the ARB, by setting *owner*=ARB. For CRs that remain with the project group, the process is as follows:

- Implementation is done in the test release indicated in the CR; when deemed complete, the state is set to *v_and_v*, and the changes are tested/reviewed. If rejected, the CR *state* reverts to *implementation*, and further changes are made, according to the *test_outcome* field.
- When implementation and verirification is complete, the changes are promoted into the repository of the target release indicated in the CR.

6.2.3.4 Review Board-managed CRs

Any CR whose category is requirements or architecture, or for which the work to do the change is significant, is reviewed by the ARB. The review process is as follows:

- a CR normally has an initial *problem description* (that may refer to one or more PRs) and *change description*; there may also be the beginnings of an *impact analysis*
- the CR goes to the ARB with *owner*=ARB and *state*=analysis

- the ARB assgins from among its members someone to manage the CR. This person becomes reponsible for progressing the CR through its lifecycle. All further changes to the CR are undertaken by the CR's assignee.
- the ARB members review the CR, and propose changes to the *change_description*, *impact_analysis*, *target_release* and *test_release*. An estimate of time & resources for the work is done, either by the ARB, or by asking a relevant non-ARB person.
- The CR assignee makes changes based on the input, and sets the state to awaiting_approval;
- The ARB either:
 - approves the CR (by simple majority vote), in which case it is implemented, tested and the changes incorporated into the relevant repository; or
 - it proposes further changes. Such changes might include setting the target and/or test releases to be some later release, or an experimental one, in order to remove risk to established deliverables; or
 - it discovers that it cannot reach a consensus on the proposed changes as documented in the *change_description* (e.g. there might be a modelling issue) or *impact_analysis* (there might be disagreement on how the change will affect real systems). In this case, the ARB agrees to:
 - * hold a physical meeting or telephone conference to resolve the issue;
 - * co-opt expert assistance;
 - * seek input from the community input
- The CR assignee is responsible for ensuring that by one means or another, the CR is progressed, either to the point where it will be implemented in some release, or else it is rejected.
- When it has been decided that implementation will occur, the *owner* field will be set to PG and the *state* to implementation. In the case of documents or specifications, this simply means that the changes will be made to the documents.
- Implementation is done by the relevant project group in the test release indicated in the CR; when deemed complete, the state is set to *v_and_v*, and the changes are reviewed by the ARB. If rejected, the CR *state* reverts to implementation, and further changes are made, according to the *test_outcome* field.
- When implementation and verirification is complete, the changes are promoted into the repository of the target release indicated in the CR.

Note that CRs are visible to the openEHR community for open inspection online, with an indication of intended dates of resolution & how to communicate a response to the ARB.

6.2.4 Change Request Process for ad hoc Projects

This section describes a change process that is used on non-reference (typically smaller) projects, where no formal board of review exists.

6.2.4.1 Workflow

A new CR created by any project developer, and may be due the review of one or more PRs. The process of handling a CR in a project with no review board is illustrated by FIGURE 15. If a CR is not rejected at some point, it is eventually implemented, causing changes in the appropriate repository.

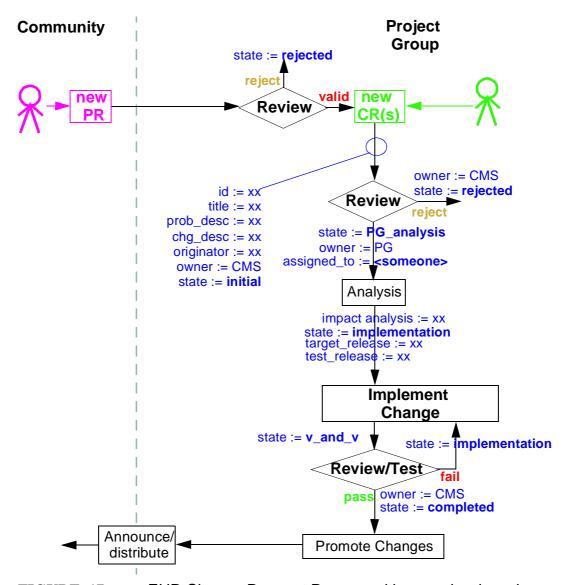


FIGURE 17 openEHR Change Request Process with no review board

6.2.4.2 CR Lifecycle

The CR lifecycle, illustrated in FIGURE 18, is similar to the review board case, except that all decisions are taken by the project group (PG).

6.2.4.3 CR Management

CRs in the no review board situation are all managed by the project group, using the same steps undetaken by the PG and ARB in the review board case.

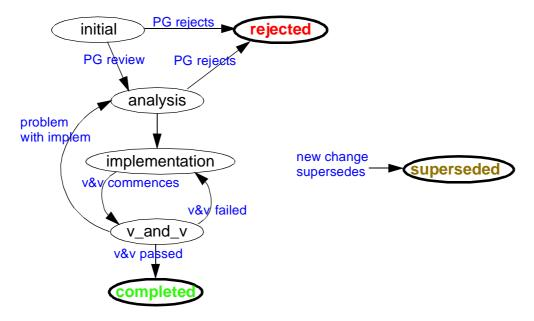


FIGURE 18 Simple CR Lifecycle

7 Tools

7.1 Overview

The following figure illustrates the tool environment supporting *openEHR* development projects.

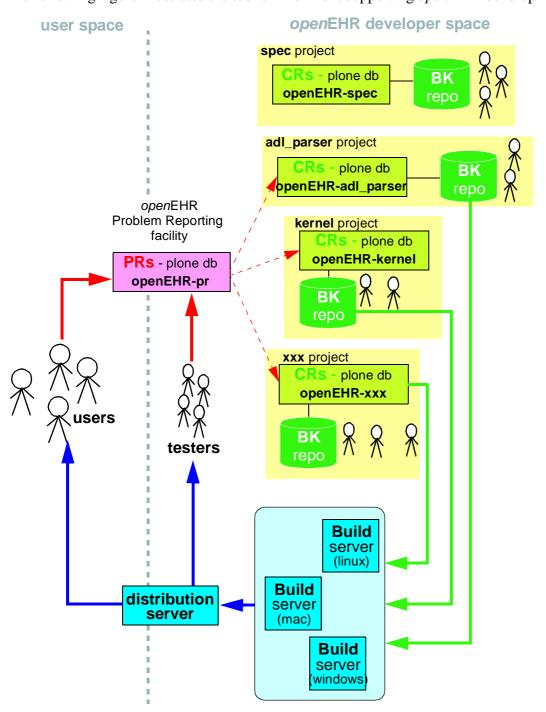


FIGURE 19 Tool Environment of openEHR projects

7.2 Configuration Management System

The CM system is the primary tool that supports the change process. *open*EHR uses BitKeeper for configuration management. Detailed instructions for BitKeeper appear under the "development" link on the *open*EHR website. The master repositories for the *open*EHR projects are hosted by BitMover, the developers of BitKeeper, as a free service. BitKeeper is used by *open*EHR under the "open logging licence", which allows free use for truly open source projects. All change set commits are logged to a public server.

Distributed Working

Developers can easily work in a distributed manner using BitKeeper, because each developer obtains a complete copy of a repository - including all its versions. Unlike server-based CM models like CVS and Subversion, BitKeeper allows developers to obtain updates from a master repository when they want, or to push changes when they want. They can work for long periods of time with their own copy of the repository, because each copy is in fact a complete clone of the master. Merging is taken care of by the BitKeeper software, and conflicts are flagged to the user interactively. In general, well-planned projects minimise update conflicts.

7.3 PR / CR Database

PRs and CRs are managed on a project by project basis, using customised instances of the Plone Issue Collector in a Plone/Zope database at *openEHR*.org.

7.4 Publishing/Distribution

8 CI Identification

Configuration items in *open*EHR repositories are generally known simply by their path. The CM tools automatically generate unique, immutable identifiers, which are reliable, regardless of where the file might be moved.

Documents

Documents can be identified using an identifier of the following form:

```
document_id = <artifact_id>
```

Where the fields are defined as:

• artifact_id: id corresponding to the subject of document, e.g. "ehr_im" (EHR information model)

Example document identifiers are as follows:

- ehr_im
- · common_im

Document source files will always have names independent of their version, and that might vary according to which tool is used to produce them. Documents may be stored and distributed in various file formats, e.g. Adobe PDF, HTML etc. File names of documents generated for dissemination are of the form:

```
<document_id>.<extension>
```

Where it is more convenient (or it would cause problems with some tools), dots may be replaced by underscores in version numbers. Examples include:

```
ehr_im.pdfcommon_im.html-- Adobe PDF file-- HTML file
```

Computable Artifacts

All computable artifacts whether abstract or derived are identified by a file name of the form:

```
<artifact id>.<extension>
```

Neither the project id nor the version id are incorporated in the identifier. The former is redundant in such files, while the latter prevents automatic replacement of a previous version by a later version.

Examples include:

```
ehr_im.idl
common_im.xmi
datatypes_am.xsd
-- XMI file
-- X-schema file
```

Programming language files will almost always be named according to a class name or something similar.

Appendix A Forms

A.1 Problem Report Form

openEHR PROBLEM REPORT

ID <pr_id>
Date Raised: <date>

<Title>

RAISER: <person> STATE: <state>

*PRIORITY: <pri>ority>

SEVERITY: <severity>

[RELATED_CRs: <related CRs>]

PROBLEM DESCRIPTION

COMPONENT: <component_id>
PROBLEM_DESCRIPTION: <text>

RESOLUTION

Date Closed: <date>

RESOLUTION_DESCRIPTION: <text>

NOTES: <notes>

A.2 PR Form Fields

Field	Value
pr_id	id of form "PR_nnnnnn"
date_raised	yyyy-MM-dd
title	text
raiser	name <email address=""></email>
state	opened, review, resolved, rejected
priority	Assigned by <i>open</i> EHR; values from 1, 2, 3
severity	critical, high, moderate, low
related CRs	List of CR ids for CRs
component_id	identifiers of released component manifesting problem
problem_description	text - problem as perceived by user
date_closed	yyyy-MM-dd
resolution_description	text
notes	text

A.3 Change Request Form

openEHR CHANGE REQUEST

ID <cr_id> Date Raised: <date>

<Title>

RAISER: <person>

OWNER: <CMS | PG | ARB> STATE: <state>

ASSIGNED_TO: <person>

PROBLEM DESCRIPTION: [text | list of PR ids>]

[Dependencies: <list of CR ids>]

CHANGE DESCRIPTION

CATEGORY: <category: documentation | error | design | requirements>

IMPACT ANALYSIS: <text>
ANALYST: change DESCRIPTION: <text>

COMPONENTS AFFECTED:

<change_component, version>

• • •

TARGET Release: <baseline id>

VERIFICATION & VALIDATION

TEST Baseline: <baseline id>

Test Outcome: <text>

RESOLUTION

Date Closed: <date>

[Reason for Rejection: <text>]

NOTES: <notes>

A.4 CR Form Fields

Field	Value
id	CR_nnnnn
date_raised	yyyy-MM-dd
title	text
raiser	name <email address=""></email>

Field	Value
owner	CMS (config mgt system), PG (project group), ARB
assigned_to	name of ARB member responsible for progressing the CR
state	initial, rejected, PG_analysis, ARB_analysis, implementation, v_and_v, completed, superseded
problem	text description, or else reference to list of ids of PRs generating this CR
description	
dependencies	list of ids of CRs whose completion is required for the completion of this CR
category	documentation, error, design, requirements
impact_analysis	text describing impact on rest of release
analyst	name <email address=""></email>
change_description	text describing what should be changed
items affected	list of items
approved by	name <email address=""></email>
implementor	name <email address=""></email>
target release	release by which this CR must be resolved
test baseline	release in which changes due to this CR will first appear for testing
test outcome	either "passed", or a reason for test failure
date closed	date on which CR was completed
reason for rejection	text

Forms Rev 0.8

END OF DOCUMENT